## **RACE REPORT**



## **CONTENTS**

Series Overview Content Distribution Report Methodology Race Coverage:

Linear TV
Digital Views
Social Media
Websites, Media Spend
Attendance
Media/PR
Class Spotlight





## **SERIES OVERVIEW**





## **STRENGTH**

MotoAmerica has grown nonstop since assuming AMA road racing rights in 2015.

Each year breaks records across events, classes, competitors, attendance, viewership, content distribution and exceptional social media — a success story six years running.

The series now stands at 9-10 annual events, each spanning a 3-day weekend. More than 120 riders compete in over 5 idyllic classes. MotoAmerica also leads with more TV programs and hours than any motorcycle series broadcast in the USA.



## **REPORT OVERVIEW**



### **RACE COVERAGE**

MotoAmerica content distribution delivers both reach and breadth. From live racing to rider personalities, content is propelled across a true multimedia footprint.

### **METHODOLOGY**

This report encompasses the overall media impact of the 2021 Superbikes at Atlanta event held at Road Atlanta. In general, the metrics include the event weekend and week thereafter, 4/30–5/7.

## **SNAPSHOT SUMMARY**

145 Riders

6 Competition Classes

20,919 Attendance (29% YOY Increase)

393,000 Linear TV AA Households

9.3M Digital Views (Racing, Highlights)

15,795,548 Social Media Reach

921,456 Social Media Engagement















Fox Sports Australia Fox Sports Asia SuperSport S.A. Eurosport TV







## **LINEAR TV VIEWERSHIP**





## **SUMMARY**

Total AA: 393,000 Households and 500,000 P2+

Total Programs: 8 Unique Premiere shows, 23 total airings

#### Notes

- Superbike was strong on Sat but ran against NASCAR on Sun
- King of the Baggers shined on FS1 between NHRA & NASCAR
- Supersport was strong on both Live and Reairs
- · STG Junior doubled its forecast
- International TV ratings TBD

#### **Sources, Definitions**

- Fox Sports via Nielsen, MAVTV via 605 Platform
- P2+: All viewers in a household over 2 years old
- AA: Average Audience, the average number of viewers watching at any given moment
- · L: Live, P: Premier, R: Reair

### **DETAILS**



Date	Time	Network	Program	Туре	AA HH	AA P2+
05/01/21	3:00 PM	FS2	MOTOAMERICA SUPERBIKE L	L	25,368	41,25
05/02/21	3:00 PM	FS2	MOTOAMERICA SUPERBIKE L	L	16,093	19,47
05/04/21	8:00 PM	FS2	MOTOAMERICA REWIND	R	16,121	27,51
05/04/21	4:00 AM	FS2	MOTOAMERICA REWIND	R	3,554	3,49
05/05/21	3:00 AM	FS1	MOTOAMERICA REWIND	R	4,939	4,81
05/06/21	8:00 AM	FS2	MOTOAMERICA REWIND	R	664	58
HONOS Su	perbike Total				66,739	97,12
05/01/21	2:00 PM	MAVTV	SUPERSPORT SAT	L	17,960	17,96
05/02/21	12:00 PM	MAVTV	SUPERSPORT SAT	R	22,379	22,37
05/02/21	1:00 PM	MAVTV	SUPERSPORT SUN	L	27,215	27,21
05/02/21	7:00 PM	MAVTV	SUPERSPORT SAT	R	17,152	17,15
05/02/21	8:00 PM	MAVTV	SUPERSPORT SUN	R	14,733	14,73
Supersport	Total				99,439	99,43
05/02/21	12:30 PM	FS1	MOTOAMERICA KING-BAGGER L	L	166,960	224,67
05/03/21	5:00 PM	FS2	MOTOAMERICA KING-BAGGERS	R	7,093	12,67
05/06/21	9:02 PM	FS2	MOTOAMERICA KING-BAGGERS	R	4,418	4,35
Mission Ki	ng of the Bagg	gers Total			178,471	241,70
05/04/21	9:00 PM	FS2	MOTOAMERICA JUNIOR CUP	Р	20,351	29,15
05/04/21	9:30 PM	FS2	MOTOAMERICA JUNIOR CUP	Р	18,787	22,18
05/04/21	5:00 AM	FS2	MOTOAMERICA JUNIOR CUP	R	2,416	2,52
05/04/21	5:30 AM	FS2	MOTOAMERICA JUNIOR CUP	R	2,957	3,06
05/06/21	9:30 AM	FS2	MOTOAMERICA JUNIOR CUP	R	4,009	4,44
STG Junior	Cup Total				48,520	61,37
ТВА	Eurosport T\	,	HONOS Superbike	Р	TBA	TB
ТВА	Fox Sports A		HONOS Superbike	Р	TBA	ТВ
TBA	Fox Sports A		HONOS Superbike	Р	TBA	TB
TBA	SuperSport S		HONOS Superbike	Р	TBA	TB
Internation					0	
TOTAL					393,169	499,63



### **SUMMARY**

Superbikes at Atlanta race & highlight video views only

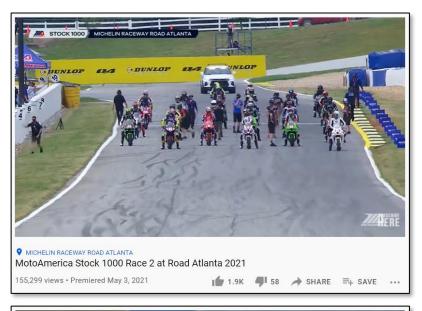
50,114 Live, MotoAmerica Live+ 33,312 SVOD, MotoAmerica Live+

1,279,760YouTube3,999,310Facebook934,980Instagram47,435Twitter2,958,079TikTok

9,302,990 Total Views

#### **Notes**

Watching MotoAmerica Live+ on the app, PC or Connected TV is similar to Linear TV. However, Live+ metrics are delivered as Views, not Households. Therefore, it is categorized with other platforms measured in Views.





## **SOCIAL MEDIA**



## **SUMMARY**

272 Posts
 16,347,821 Impressions
 15,795,548 Reach (est)
 7,939,804 Video Views
 921,456 Engagement



### **DETAILS**

	TOTAL	Facebook	Instagram	Twitter	TikTok
Posts	272	92	63	110	7
Impressions	16,347,821	10,018,338	2,915,039	456,365	2,958,079
Reach (est)	15,795,548	9,841,840	2,744,131	428,983	2,780,594
Engagement	921,456	602,578	136,996	22,671	159,211
<b>Video Views</b>	7,939,804	3,999,310	934,980	47,435	2,958,079

## **NOTES**

- All metrics shown are organic, non-paid.
- Beyond volume each platform serves content uniquely, providing diversity.
- Beyond impressions Sharing, commenting and friends-tagging confirms that fans find such value in MotoAmerica content they broadcast it.

## **SOCIAL HIGHLIGHTS**

#### **FACEBOOK**

79,278	Reactions
5,962	Comments
9,308	Shares

#### **INSTAGRAM**

136,996	Engagemen
130,330	Eligageille

#### **TWITTER**

Video Views

#### **TIK TOK**

139,079	Likes
51,852	Profile Views
20,132	Comments & Share

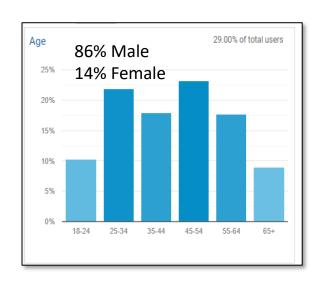




## MotoAmerica.com

161,642 Page Views81,230 Sessions53,091 Users

1.		United States	42,235	(79.98%)
2.		France	1,959	(3.71%)
3.	•	Canada	1,181	(2.24%)
4.	210	United Kingdom	944	(1.79%)
5.		Italy	872	(1.65%)
6.		Germany	747	(1.41%)
7.	¢.	Spain	423	(0.80%)
8.	***	Australia	288	(0.55%)
9.	<b>(</b>	Brazil	264	(0.50%)
10.	•	Japan	256	(0.48%)



# DIGITAL & SOCIAL MEDIA PAID CAMPAIGNS ATL REGIONAL & NATIONAL TUNE-INS

14 Different creatives delivered 45 days prior event Display/Banner Ads, YouTube Video, Social Media Static Images & Videos 6.2M Impressions Total



## **ATTENDANCE**



## **SUMMARY**

20,919 Three-Day Total
29% increase over 2020 ATL event
Largest motorcycle and camping crowd at this MotoAmerica event to date



	DETAILS	<u>2015</u>	<u>2016</u>	<u>2017</u>	<u>2018</u>	<u>2019</u>	<u>2020</u>	<u>2021</u> <u>+/-</u>
	Michelin Raceway Road Atlanta	13,750	16,329	15,750	14,000	15,861	16,177	20,919 29%
	Virginia Int'l Raceway	11,000	10,257	10,200	10,200	13,524	no race	
	Road America	18,500	23,781	23,525	24,009	25,800	27,401	
	The Ridge Motorsports Park						no fans	
	WeatherTech Laguna Seca	52,700	61,052	64,298	64,425	67,685	no fans	
	Brainerd International Raceway						no race	
	Pittsburgh Int'l Race Complex			14,544	15,203	15,974	16,081	
	New Jersey Motorsports Park	14,000	14,499	14,100	11,500	15,069	15,381	
	Barber Motorsports Park	10,250	8,634	10,033	14,256	16,321	16,379	
	Circuit of the Americas	119,650	131,881	142,000	165,000	120,545		
	The Brickyard / Indianapolis						9,979	
	Utah Motorsports Campus	9,500	9,165	9,300	9,500	9,623		
	Sonoma Raceway			14,197	15,461	16,209		
9	Blue = Adverse weather	249,350	275,598	317,947	343,554	316,611	101,398	
8			The same of the same of					

## EARNED MEDIA, PR



### **SUMMARY**

6 Regional Posts

84 National online posts or articles

Outlet Link
The Atlanta 100 Link

Patch Dacula Link

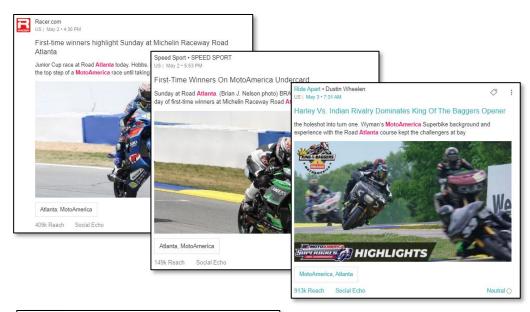
WATL-TV (MyNetworkTV) 10 PM broadcast

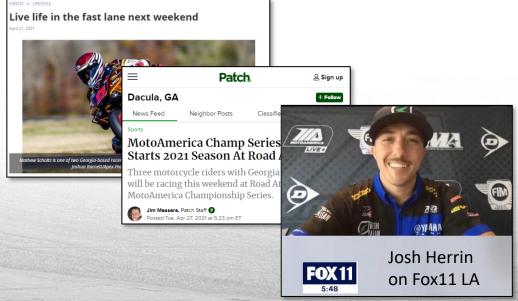
WSB-TV (ABC) <u>Link</u>

WXIA-TV (NBC) 6 and 8:30 am broadcasts

WGCL-TV (CBS) 5, 6, 9 and 11 pm broadcasts

KTTV-LA Evening Broadcast







## **CLASS SPOTLIGHT**



# MISSION KING OF THE BAGGERS SUPERBIKES AT ATLANTA 4/30-5/2



### **LINEAR TV**

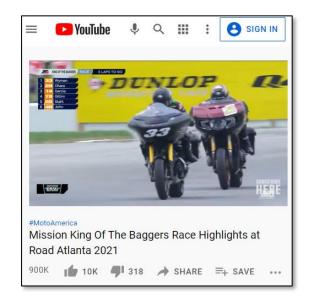
Date	Time	Network	Program	Туре	AA HH	AA P2+
05/02/21	12:30 PM	FS1	MOTOAMERICA KING-BAGGER L	L	166,960	224,679
05/03/21	5:00 PM	FS2	MOTOAMERICA KING-BAGGERS	R	7,093	12,670
05/06/21	9:02 PM	FS2	MOTOAMERICA KING-BAGGERS	R	4,418	4,351
					178,471	241,700

### **DIGITAL VIEWS**

900,000 YouTube, Mission King of the Baggers Highlights, to date

598,502 Social Media, Video Views Only

1,498,502 Total (Not shown, Live+ Streaming & SVOD)



## **SOCIAL MEDIA**

	TOTAL	Facebook	Instagram	Twitter	TikTok
Posts	35	12	8	14	1
Impressions	3,546,174	1,003,959	631,192	102,857	1,808,166
Reach (est)	3,348,442	962,550	589,530	96,686	1,699,676
Engagement	224,494	87,987	26,119	5,177	105,211
Video Views	2,406,668	347,573	238,970	11,959	1,808,166

## MOTOAMERICA

# **CONTACT, QUESTIONS**





### **Jeff Nasi**

SVP (310) 993-9190 M jnasi@motoamerica.com

#### MotoAmerica

18004 Sky Park Cir. STE 110 Irvine, CA 92614 www.motoamerica.com

